


Technical Data Sheet Vision 121



Features & Options

Standard Features

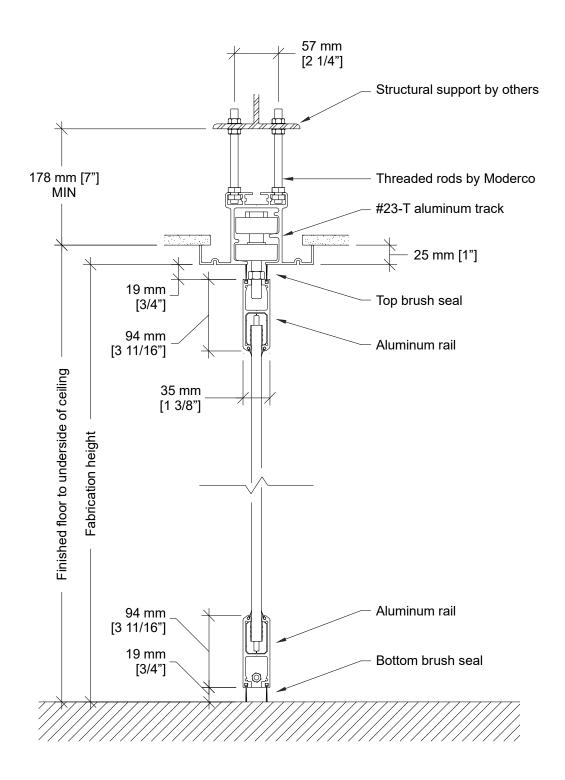
- Manually-operated individual-panel glass movable partition.
- 35 mm [1 3/8"] nominal thickness. Up to 1220 mm [48"] width.
- Clear 12 mm [1/2"] tempered glass faces with polished vertical edges.
- Clear anodized aluminum horizontal mouldings with brush seals.
- Each panel fitted with a foot bolt to stabilize the partition.
- Clear anodized 6063-T6 alloy aluminum track.
- Each panel supported by two dual horizontal wheel carriers with nylon tires over hardened precision ground steel ball bearing wheels.
- Maximum height: 3658 mm [12'-0"].

Optional Features and Accessories

- Powder-coated horizontal mouldings and/or track.
- Glass finishes: stained, colored, acid washed, frosted, etc.
- 11 ga. steel track with programmable switches, painted white.
- Floor bolt lock, one side.
- · Deadbolt floor lock with
 - thumb turn cylinder, one side;
 - keyed and thumb turn cylinders;
 - keyed cylinder, one side;
 - keyed cylinders, both sides.
- Final closure by 305 mm [12"] pivot panel.
- Final closure by 305 mm [12"] flap panel.
- Final closure by ADA-compliant pivot door.
- Keyed lock and thumb turn for pivot door.

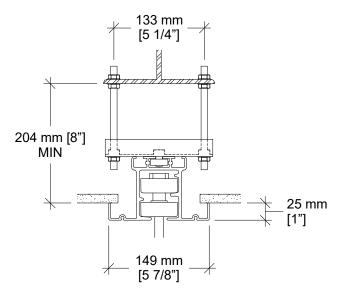


Vertical Section



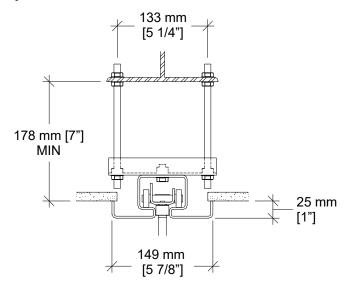


Track Options



Optional Hanger Bracket

Required for installations where the topmost nuts cannot be used for adjustment.

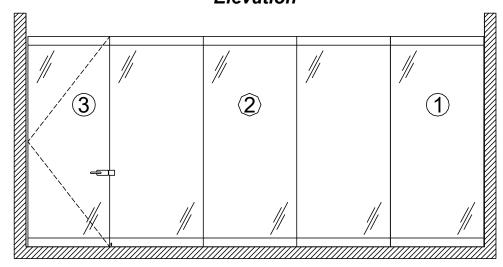


#72 steel track with hanger bracket

Programmable switches.

Requires pivot door.

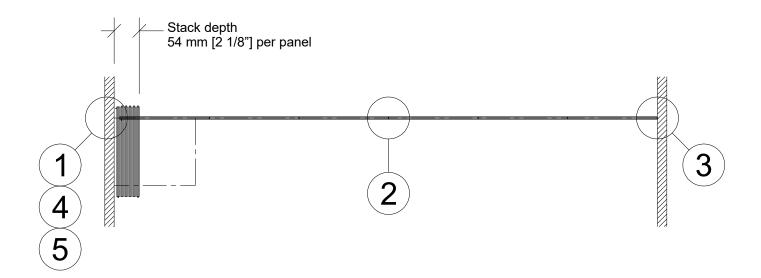
Elevation



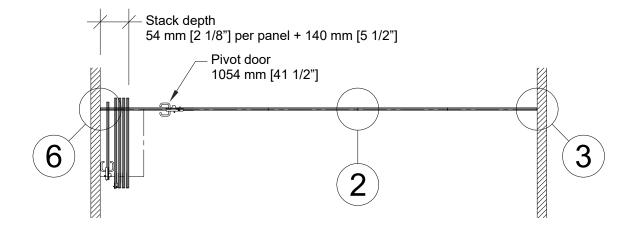
- 1- Lead panel
- 2- Intermediate panel
- 3- Optional pivot door



Plan Views



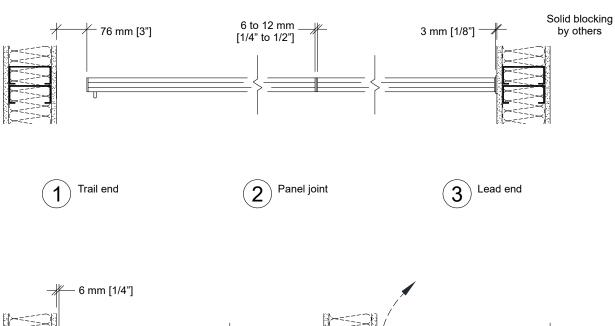
Wall to wall layout



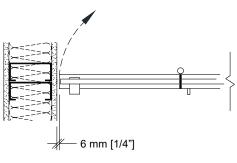
Pivot door



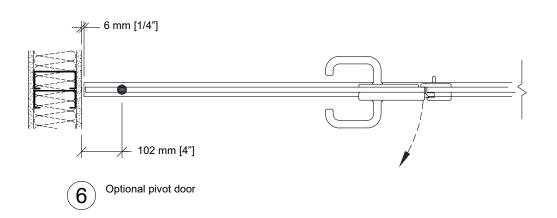
Horizontal Sections





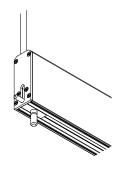


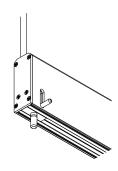
 $\overbrace{\mathbf{5}}$ Optional flap closure panel

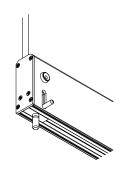


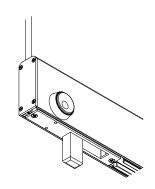


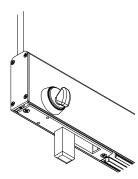
Floor Bolts











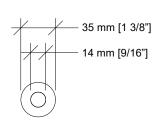
Edge-activated floor bolt.

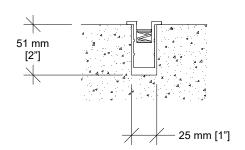
Face-activated floor bolt.

Floor bolt lock.

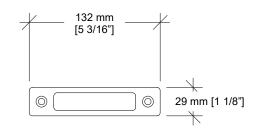
Deadbolt floor lock with keyed cylinder.

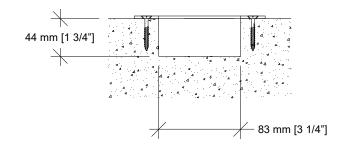
Deadbolt floor lock with thumb turn.





Dust-proof strike for floor bolt.

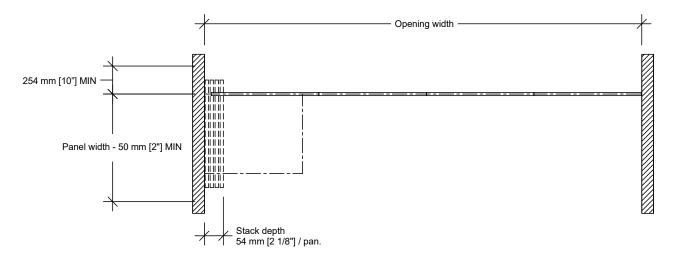




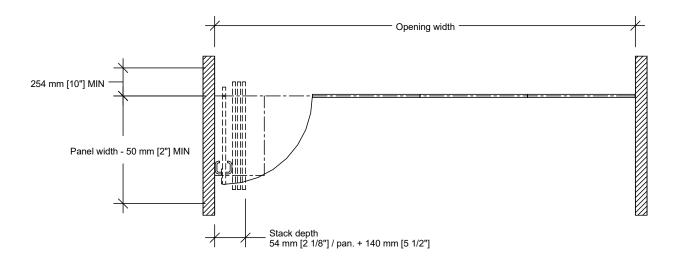
Strike for deadbolt floor lock.



Typical Layouts - #23-T Track



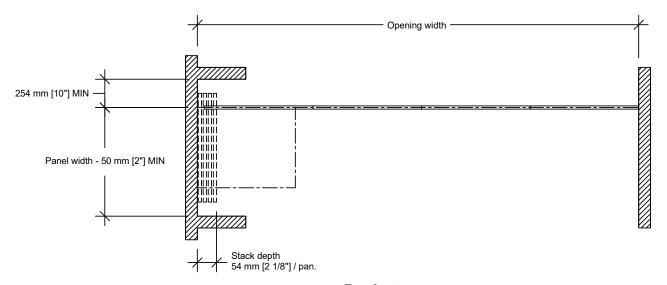
Wall to wall Side Stack



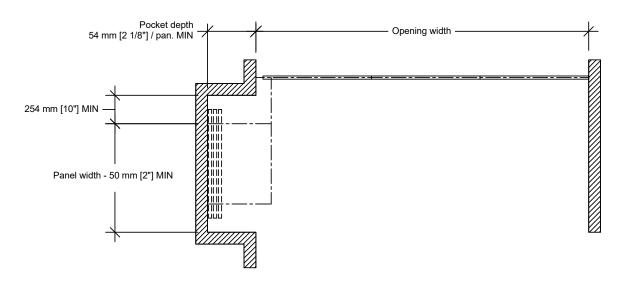
Wall to wall Side Stack - pivot door



Typical Layouts - #23-T Track (cont'd)



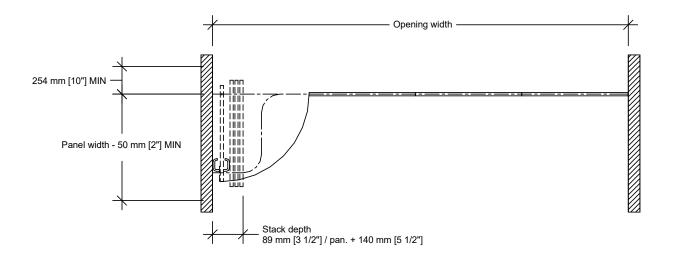
Pocket



Remote Stack



Typical Layout - #72 Track



Wall to wall Side Stack - pivot door